

# NOE® WinDoor



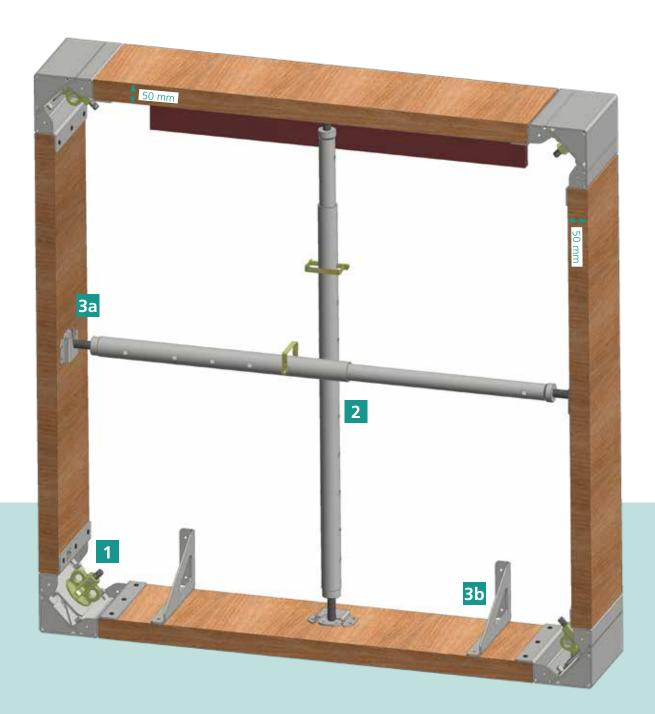


NOE® WinDoor for door and window openings













The formwork for door and window openings is installed in next to no time using only a few individual elements.

Stripping is done in one piece.



## Opening corner, galvanised

WT 300 mm

1

335003

335000 WT 200 mm 335001 WT 240 mm 335002 WT 250 mm

## Prop, galvanised

2

335020 0.55 - 0.90 m 335021 0.85 - 1.30 m 335022 1.18 - 2.00 m



### Accessories, galvanised

3a

335030 Prop bearing




3b Support bracket 250 x 150 mm



## Door angle, galvanised

335040	WT 200 mm
335041	WT 240 mm
335042	WT 250 mm
335043	WT 300 mm







# Door set S

335000	Opening corner WT 200	2 No.
335030	Prop bearing	6 No.
335020	Prop 0.55 - 0.9 m	3 No.
335040	Door angle WT 200	2 No.
697725	Euro-prop BD 25	1 No.

# NOE WinDoor also in set

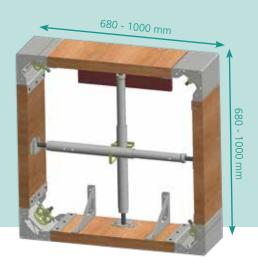


### Door set M

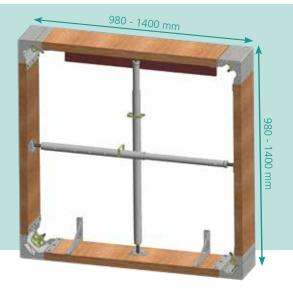
335000	Opening corner WT 200	2 No.
335030	Prop bearing	6 No.
335021	Prop 0.85 - 1.3 m	3 No.
335040	Door angle WT 200	2 No.
697725	Euro-prop BD 25	1 No.



## Window set S

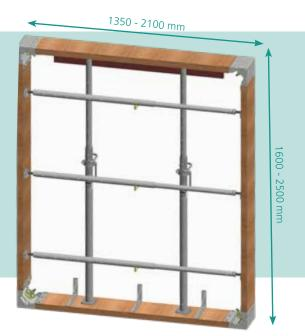


335000	Opening corner WT 200	4 No.
335030	Prop bearing	4 No.
335020	Prop 0.55 - 0.90 m	2 No.
335031	Support bracket	2 No.



### Window set M

Ο.
Ο.
).



### Window set L

335000	Opening corner WT 200	4 No.
335030	Prop bearing	6 No.
335022	Prop 1.18 - 2.00 m	3 No.
697725	Euro-prop BD 25	2 No.
335031	Support bracket	3 No.

